

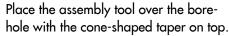



chapter "Seal Replacement" in the manual.













Press the spool valve by hand into the borehole.



Use the screw as an extension to press the spool valve completely into the borehole.



valve is entirely inside the housing.